home theatre seating

Dual omfort

Combined with the recline, lighting and accessories

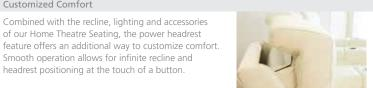
of our Home Theatre Seating, the power headrest

Smooth operation allows for infinite recline and

headrest positioning at the touch of a button.



5E LHF Arm, RHF Wedge, Power Recliner with Power Headrest / 7E RHF Wedge, Power Recliner with Power Headrest / 3E RHF Arm, Power Recliner with Power Headrest



LED Lights & Cupholders

- Independent operation of recline and power headrest
- USB charger
- 2 memory buttons for your favourite positions
- 7 selections for colour with 3 intensity levels for cupholders and ground lighting

OPTIONS



LED Lights & Cupholders Ground lighting will always match the colour and intensity that is set on the cupholder



Wireless Bass Shaker Feel the sound with an acclaimed low-frequency audio transducer.



Grommets Only For use with tray tables, wine holder, LED flex light, tablet holder.



Tray Table & Grommets Keep it handy on the removable tray table.

STYLE **FEATURES**



Cupholders Removable Cup



Cupholders USB Charger



In-arm Storage Store your table, tablet or remote when not in use.

ACCESSORIES (SOLD & SHIPPED SEPARATELY)



Customized Comfort

BATTERY PACK 49001-BP-000A00 Compatible with all power pieces (one per piece)



BATTERY Y-CABLE 49001-YC-000A00



EXTRA TRAY TABLE 49001-TT-000A00 BLACK 49001-MT-000A00 METAL

Compatible with all pieces that have been ordered with a grommet option



TABLET HOLDER 49001-IP-000A00 Compatible with all pieces that have been ordered with a grommet option



LED FLEX LIGHT 49001-FL-000A00 Compatible with all pieces that have been ordered with a grommet option



WINE GLASS HOLDER 49001-WH-000A00 Compatible with all pieces that have been ordered with a grommet option

41416 FLICKS



41416 FLICKS

DIMENSIONS SHOWN AS WIDTH X DEPTH X HEIGHT.

SPECIFICATIONS ARE CORRECT AT TIME OF PRINTING AND ARE SUBJECT TO CHANGE WITHOUT NOTICE.

LHF – LEFT HAND FACING RHF – RIGHT HAND FACING IA – INSIDE ARM TO INSIDE ARM





- (A) Seat Depth 21" / 53cm
- B Seat Height 20" / 51cm
- C Arm Height 26.25" / 67cm > Seat fill: 1.8 lb high

Features

- > In-arm storage
- > Power recline & headrests
- > LED Lights & Cupholders

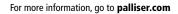
Options

- > Wireless Bass Shaker
- > Grommets for use with accessories
- > Tray Table & Grommets

Accessories

- > Battery pack
- > Battery Y-Cable
- > Tablet holder
- > Extra Tray Table
- > LED Flex Light
- > Wine Glass Holder

BATTERY PACKS are not recommended for use with LED / USB options





- > Hardwood, softwood and engineered wood products; all joints pinned & glued for uniformity & strength
- > Back: 11 or 12 gauge sinuous springs
- > Seat: 8 gauge sinuous wire springs
- > Seat fill: 1.8 lb high resilience foam
- > Back fill: blown fibre



1E Power Recliner 39 x 42 x 43" 99 x 107 x 109cm IA: 23" / 58cm



2E LHF Arm, Power Recliner 30 x 42 x 43" 76 x 107 x 109cm



3E RHF Arm, Power Recliner 30 x 42 x 43" 76 x 107 x 109cm



4E Armless Loveseat, Power Recliner 46 x 42 x 43" 117 x 107 x 109cm



5E LHF Arm, RHF Wedge, Power Recliner 46 x 42 x 43" 117 x 107 x 109cm IA: 23" / 58cm



6E RHF Arm, LHF Wedge, Power Recliner 46 x 42 x 43" 117 x 107 x 109cm



7E RHF Wedge, Power Recliner 38 x 42 x 43" 97 x 107 x 109cm



8E Armless Power Recliner 23 x 40 x 43" 58 x 102 x 109cm



9E LHF Wedge, Power Recliner 38 x 42 x 43" 97 x 107 x 109cm



2 Seats Straight (1E/3E) 70 x 68" / 178 x 173cm



2 Seats Curved (5E/3E) 76 x 70" / 193 x 178cm



3 Seats Straight (1E/3E/3E) 99 x 68" / 251 x 173cm



3 Seats Curved (5E/7E/3E) 114 x 74" / 290 x 188cm




4 Seats Straight (1E/3E/3E/3E) 130 x 68" / 330 x 173cm



4 Seats Curved (5E/7E/7E/3E) 150 x 78" / 381 x 198cm



4 Seats Straight (1E/4E/1E) 122 x 68" / 310 x 173cm



4 Seats Curved (5E/4E/6E) 137 x 74" / 348 x 188cm